

National Overview

Canadian retail pump prices, including a comparison of crude oil and regular gasoline prices, weekly regular gasoline prices, and tables showing the changes in fuel prices, including natural gas for vehicles, over the past two weeks.

Figure 1: Crude Oil and Regular Gasoline Price Comparison (National Average)

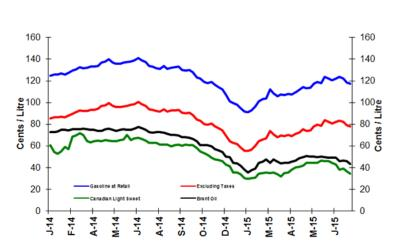


Figure 2: Weekly Regular Gasoline Prices



Changes in Fuel Prices

	Two week average ending:	Change from:					
¢/L	2015-08-04	2 weeks ago	Last year				
Gasoline	118.0	-4.9	-13.1				
Diesel	108.9	-1.6	-20.9				
Furnace Oil	103.2	-2.4	-21				
Natural Gas Prices in \$CA/GJ							
Alberta (NGX)	2.80	+0.11	-0.84				
Ontario (Dawn)	3.64	+0.14	-0.44				

Source: NRCan, Bloomberg, NGX

Natural Gas Prices for Vehicles

2015-08-04	¢/kilogram	¢/L gasoline equivalent	¢/L diesel equivalent
Vancouver	123.6	81.5	84.5
Edmonton	115	75.9	78.7
Toronto	128.4	84.7	87.8

Source: ¢/kg Kent Marketing Services Limited

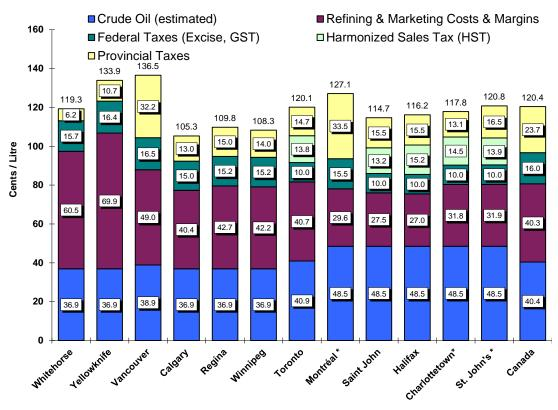




Retail Gasoline Overview

A breakdown of the four-week average regular gasoline pump prices in selected cities across Canada. The breakdown includes estimated crude oil costs, federal and provincial taxes and refining and marketing costs and margins.

Figure 3: Regular Gasoline Pump Prices in Selected Cities Four-Week Average (July 7 to August 4, 2015)



Source: NRCan * Regulated Markets

Transportation costs are included in the crude oil estimate for Vancouver (\$2.20), Toronto (\$4.50) and Eastern Canada (\$3.40) all prices in USD.



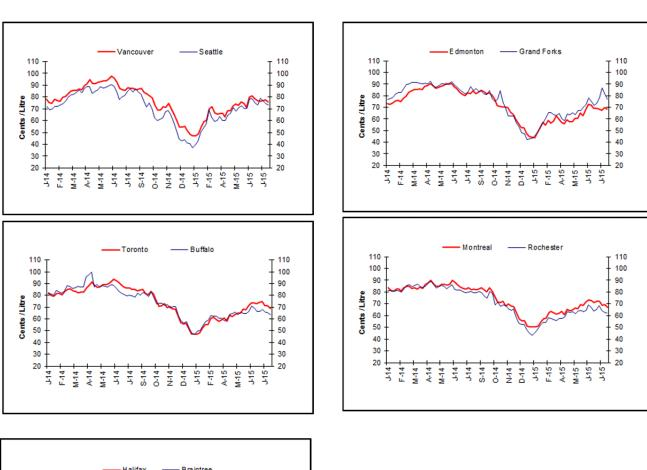
Wholesale Gasoline Prices

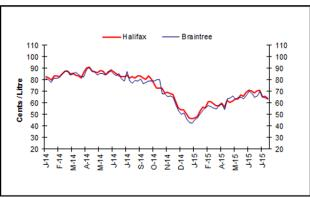
A comparison of wholesale gasoline prices in selected Canadian and American cities.

Figure 4: Wholesale Gasoline Prices

Rack Terminal Prices for Selected Canadian and American Cities Ending July 30, 2015

(CAN ¢/L)





Sources: NRCan, Bloomberg Oil Buyers Guide



Gasoline Refining and Marketing Margins

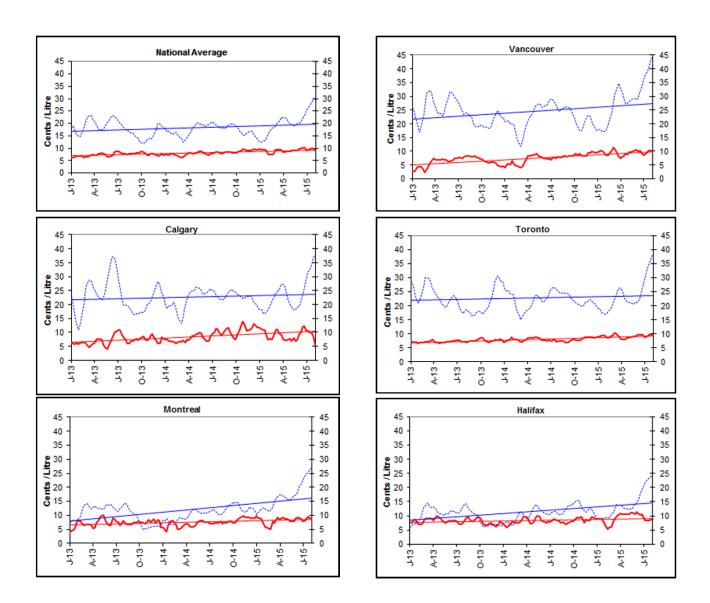
A comparison of the **four-week rolling averages** of gasoline refining and marketing margins.

These gasoline refining margins refer to the difference between the cost of crude oil and the wholesale price at which the refiner can sell gasoline.

The gasoline marketing margins represent the difference between the wholesale and retail prices of gasoline.

Figure 5: Gasoline Refining and Marketing Margins Four-Week Rolling Average Ending August 4, 2015

----- Refining Margin Marketing Margin



Source: NRCan



Crude Oil Overview

The price of crude oil benchmarks including, Canadian Light, West Texas Intermediate, Brent and Western Canada Select, and a table showing the changes in price over the past two weeks.

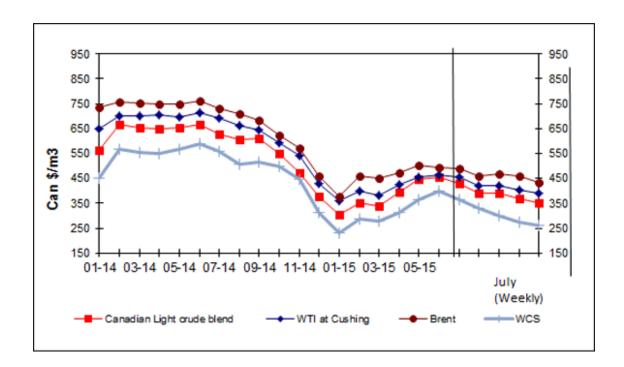


Figure 6: Crude Oil Price Comparisons

Changes in Crude Oil Prices

Crude Oil Types	Two weeks ending: 2015-08-04		Change from:			
			2 weeks prior		Last year	
	\$Can/ m³	\$US/ bbl	\$Can/ m ³	\$US/ bbl	\$Can/ m³	\$US/ bbl
Canadian Light	347.57	42.40	-33.48	-5.09	-268.68	-47.86
WTI	388.76	47.42	-28.33	-4.19	-295.28	-52.77
Brent	432.84	52.80	-33.25	-4.87	-295.11	-53.82
WCS	257.19	31.38	-44.97	-6.03	-273.53	-46.35

Source: NRCan