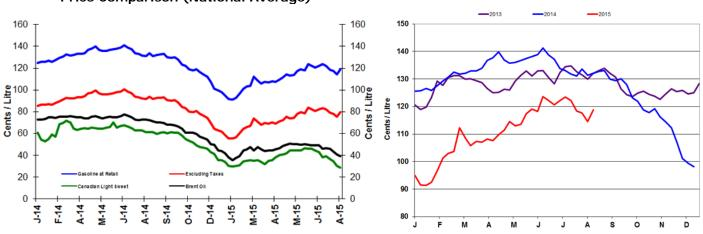


Canada

Natural Resources **Ressources naturelles** Canada

## **National Overview**

Canadian retail pump prices, including a comparison of crude oil and regular gasoline prices, weekly regular gasoline prices, and tables showing the changes in fuel prices, including natural gas for vehicles, over the past two weeks.



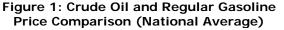


Figure 2: Weekly Regular Gasoline Prices

### **Changes in Fuel Prices**

|                               | Two week<br>average ending: | Change from:   |              |  |  |  |  |
|-------------------------------|-----------------------------|----------------|--------------|--|--|--|--|
| ¢/L                           | 2015-08-18                  | 2 weeks<br>ago | Last<br>year |  |  |  |  |
| Gasoline                      | 116.6                       | -1.35          | -15.8        |  |  |  |  |
| Diesel                        | 105.6                       | -3.35          | -24.35       |  |  |  |  |
| Furnace Oil                   | 100.7                       | -2.50          | -23.55       |  |  |  |  |
| Natural Gas Prices in \$CA/GJ |                             |                |              |  |  |  |  |
| Alberta (NGX)                 | 2.86                        | +0.06          | -0.92        |  |  |  |  |
| Ontario (Dawn)                | 3.70                        | -0.06 -0.43    |              |  |  |  |  |

Source: NRCan, Bloomberg, NGX

#### **Natural Gas Prices for Vehicles**

| 2015-08-18 | ¢/kilogram | ¢/kilogram ¢/L gasoline<br>equivalent |      |
|------------|------------|---------------------------------------|------|
| Vancouver  | 123.6      | 81.5                                  | 84.5 |
| Edmonton   | 115        | 75.9                                  | 78.7 |
| Toronto    | 128.4      | 84.7                                  | 87.8 |

Source: ¢/kg Kent Marketing Services Limited

© Her Majesty the Queen in Right of Canada, as represented by the Minister of Natural Resources, 2015 Aussi disponible en français sous le titre : Info-Carburant





## **Retail Gasoline Overview**

A breakdown of the four-week average regular gasoline pump prices in selected cities across Canada. The breakdown includes estimated crude oil costs, federal and provincial taxes and refining and marketing costs and margins.

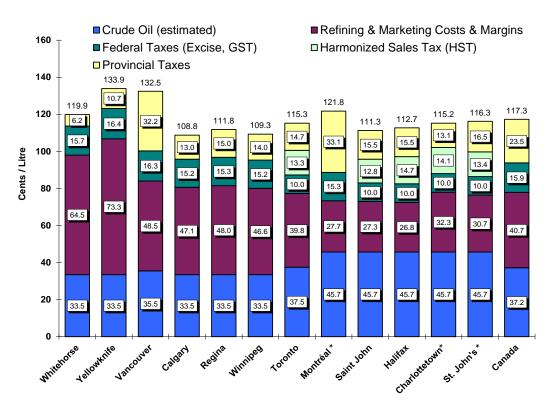


Figure 3: Regular Gasoline Pump Prices in Selected Cities Four-Week Average (July 28 to August 18, 2015)

Source: NRCan \* Regulated Markets Transportation costs are included in the crude oil estimate for Vancouver (\$2.20), Toronto (\$4.50) and Eastern Canada (\$3.40) all prices in USD.

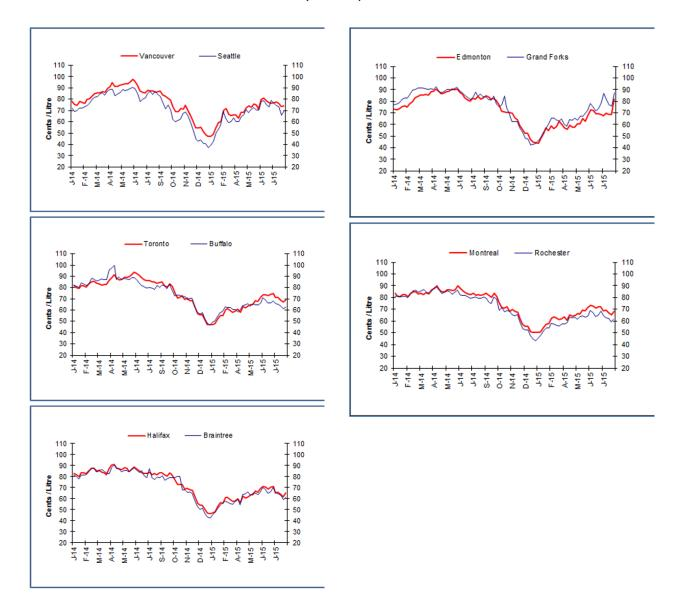


# Wholesale Gasoline Prices

A comparison of wholesale gasoline prices in selected Canadian and American cities.

### Figure 4: Wholesale Gasoline Prices

Rack Terminal Prices for Selected Canadian and American Cities Ending August 13, 2015 (CAN ¢/L)



Sources: NRCan, Bloomberg Oil Buyers Guide



## **Gasoline Refining and Marketing Margins**

A comparison of the **four-week rolling averages** of gasoline refining and marketing margins.

These gasoline refining margins refer to the difference between the cost of crude oil and the wholesale price at which the refiner can sell gasoline.

The gasoline marketing margins represent the difference between the wholesale and retail prices of gasoline.

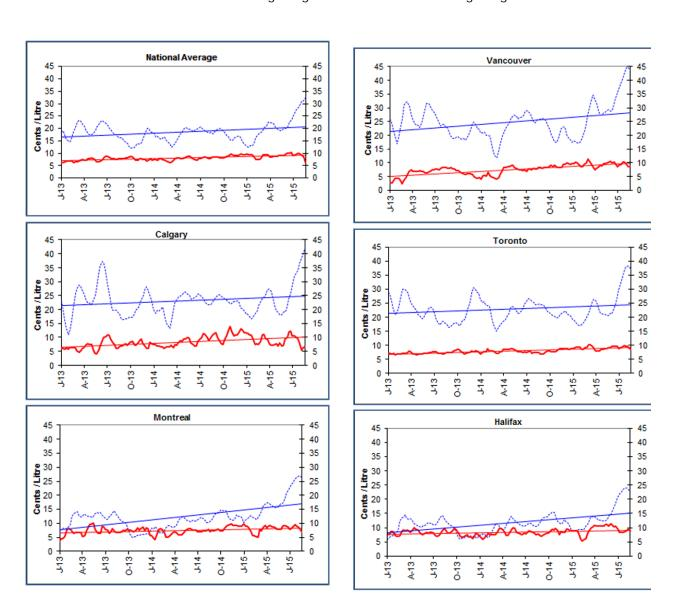


Figure 5: Gasoline Refining and Marketing Margins

Four-Week Rolling Average Ending August 18, 2015 ------ Refining Margin Marketing Margin

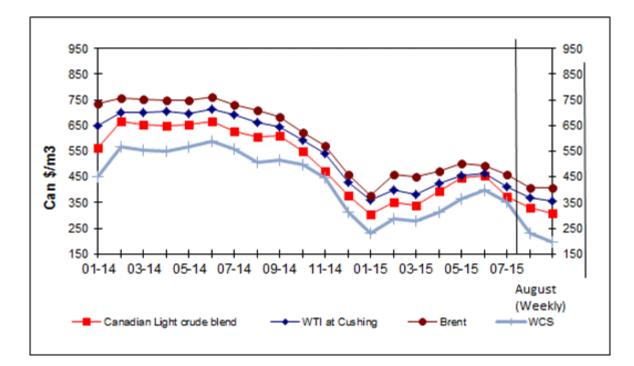
Source: NRCan

© Her Majesty the Queen in Right of Canada, as represented by the Minister of Natural Resources, 2015 Aussi disponible en français sous le titre : Info-Carburant



## **Crude Oil Overview**

The price of crude oil benchmarks including, Canadian Light, West Texas Intermediate, Brent and Western Canada Select, and a table showing the changes in price over the past two weeks.



#### Figure 6: Crude Oil Price Comparisons

#### **Changes in Crude Oil Prices**

| Crude Oil<br>Types | Two weeks<br>ending:<br>2015-08-18 |              | Change from:             |              |              |              |
|--------------------|------------------------------------|--------------|--------------------------|--------------|--------------|--------------|
|                    |                                    |              | 2 weeks prior            |              | Last year    |              |
|                    | \$Can/<br>m³                       | \$US/<br>bbl | \$Can/<br>m <sup>3</sup> | \$US/<br>bbl | \$Can/<br>m³ | \$US/<br>bbl |
| Canadian Light     | 307.22                             | 37.33        | -40.35                   | -5.07        | -300.38      | -51.13       |
| WTI                | 355.84                             | 43.23        | -32.92                   | -4.19        | -310.06      | -53.64       |
| Brent              | 405.28                             | 49.24        | -27.55                   | -3.56        | -306.68      | -54.34       |
| WCS                | 200.06                             | 24.31        | -57.13                   | -7.07        | -338.17      | -54.00       |

Source: NRCan